

Micro-Axial piston pumps

Type AKP103/105 up to **500 bar** 0.1 to 0.3 cm³/rev

Features

- High volumetric efficiency (also by very low speed rates)
- Low noise level
- Wide speed range
- Continuous self lubrication and cooling through the suction flow
- Small mounting dimensions
- Automatic venting by raising and lowering the pressure or by switching the motor on and off several times
- Venting time can be shortened essentially through a pre-filling

Design

- Offshore
- Oil and gas
- Oceanographic research devices, ROVs
- · Handling systems
- Hydraulics systems with small displacements
- Usable even in unfavourable ambient conditions
- Small power units

Technical data

Applications

- Design with 3 or 5 pistons
- Valve controlled on pressure and suction side (not usable as motor)
- Wobble shaft with amply dimensioned rolling bearings
- Rotating wobble plate

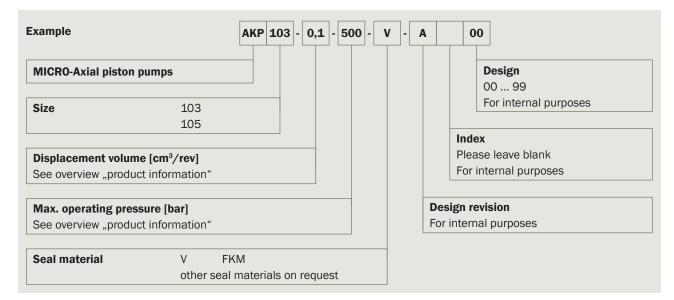


Hydraulic fluid	mineral oil according to DIN 51524 (other fluids on request)				
Fluid temperature range	-20 to 80 °C				
Ambient temperature range	-30 to 50 °C				
Viscosity range	5 to 220 mm ² /s				
Max. operating pressure	500 bar				
Operating pressure suction side	-0.2 bar to 0.5 bar gauge pressure				
Filtration (recommendation)	according to NAS 1638 class 6 resp. ISO/DIN 4406 17/15/12				
Axial force onto driving shaft	can't be taken up				
Radial force onto driving shaft	on request				
Max. rotation speed	5000 rpm				
Direction of rotation	any				
Installation position	according to mounting drawing				
Weight	see overview "Product information"				
Materials	housing: aluminium anodised pump head: steel browned				

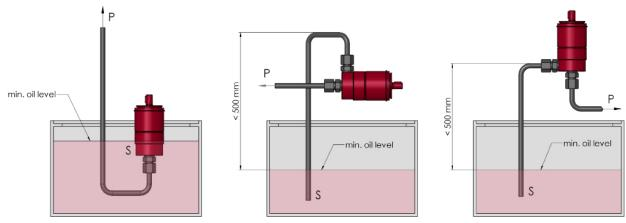


up to 500 bar 0.1 to 0.3 cm³/rev

Type code



Mounting



Suction filter recommended

Product information

size	displacement volume	max. operating pressure	max. rotation speed	pumping	weight	max. torque	max. power	part no.
	[cm ³ /rev]	[bar]	[rpm]	elements	[kg]	[Nm]	[kW]	
103	0.1	500	5000	3	0.9	1.05	0.55	3678021
105	0.3	500	5000	5	0.9	2.99	1.57	3678024

Note: The flange (part no. 3683105) has to be ordered seperately!

Calculation of driving motor power

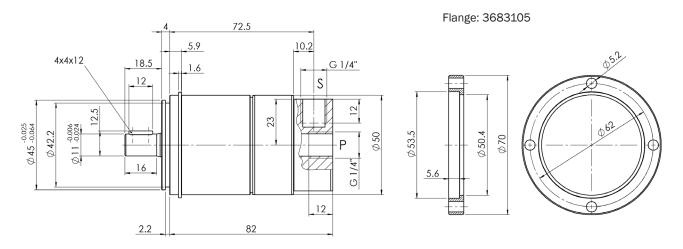
$$P = \frac{p \cdot V_g \cdot n \cdot k}{\eta_t \cdot 600 \cdot 10^3}$$

- k = pulsation factorwith 3 pumping elements: k approx. 1.05
 - with 5 pumping elements: k approx. 1.02

Calculation of driving motor torque



Dimensional drawings

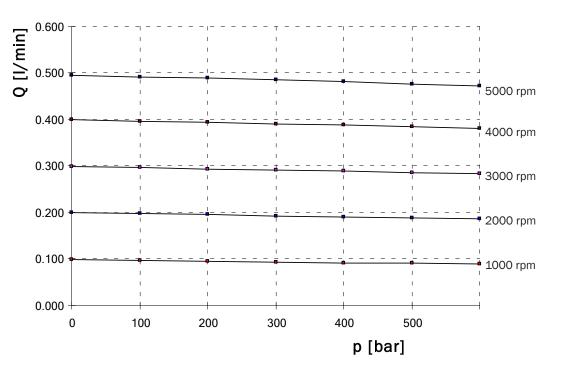


up to 500 bar 0.1 to 0.3 cm³/rev

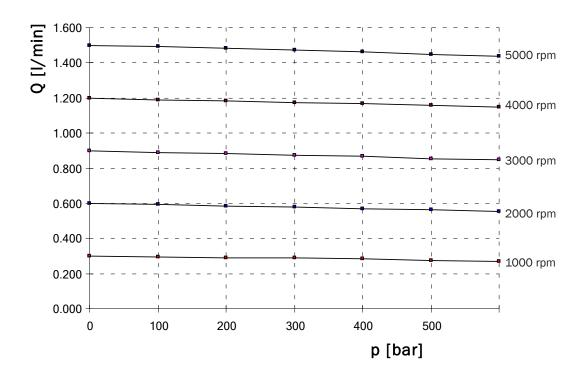
Characteristics

 $(v = 30 \text{ mm}^2/\text{s}, T = 40 \text{ °C})$

AKP103

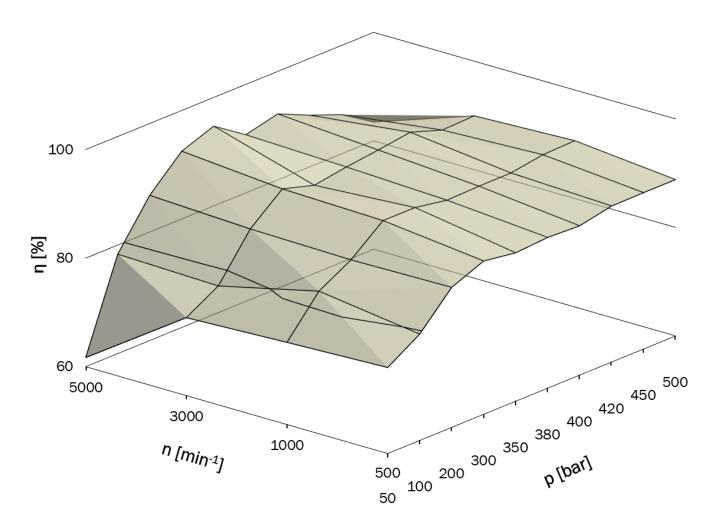


AKP105



up to 500 bar 0.1 to 0.3 cm³/rev

Overall efficiency AKP 103/105



Bieri Hydraulik AG

Könizstrasse 274 CH-3097 Liebefeld Tel. +41 31 970 09 09 | Fax +41 31 970 09 10 info@bierihydraulics.com | www.bierihydraulics.com The information in this brochure relates to the operating conditions and applications described.

For applications and operating conditions not described, please contact the relevant technical department. Subject to technical modifications.