

Unloading valves

Type DAM

NG 4

up to 40 l/min, up to 700 bar

Features

- Adjustable over the entire pressure range
- Good corrosion resistance
- High operational safety and reliable switching
- Poppet tight



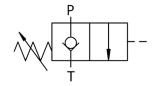
Applications

The unloading valve is used with a low pressure (LP) and a high pressure pump (HP) in a dual-pressure-system. They both supply the same working port. The valve unloads the low pressure pump flow at a set pressure to the tank.

Before the switchover both pumps supply the working port. After the switch over the low pressure pump flow is connected loss-free to the tank. The working port is supplied by the high pressure pump only.

Design

- Poppet valve
- · Directly operated

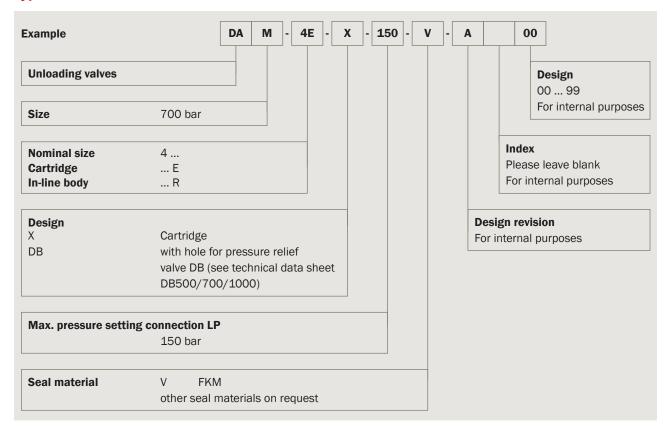


Technical data

| mineral oil according to DIN 51524 (other fluids on request) | |
|---|---|
| -20 to 80 °C | |
| -20 to 50 °C | |
| 10 to 400 mm ² /s | |
| NG 4 | |
| 700 bar | |
| 150 bar | |
| 25 to 150 bar | |
| 40 l/min | |
| according to NAS | 1638 class 6 resp. ISO/DIN 4406 17/15/12 |
| 3 bar (at 25 l/mir | n and 32 mm²/s) |
| 0.18 kg | |
| cartridge body: cone: valve body: | free-cutting steel hardened steel stainless steel |
| | (other fluids on recovery cone: |

NG 4

Type code

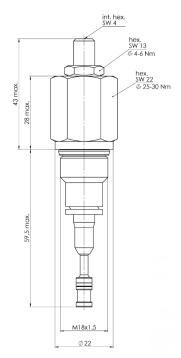


Product information

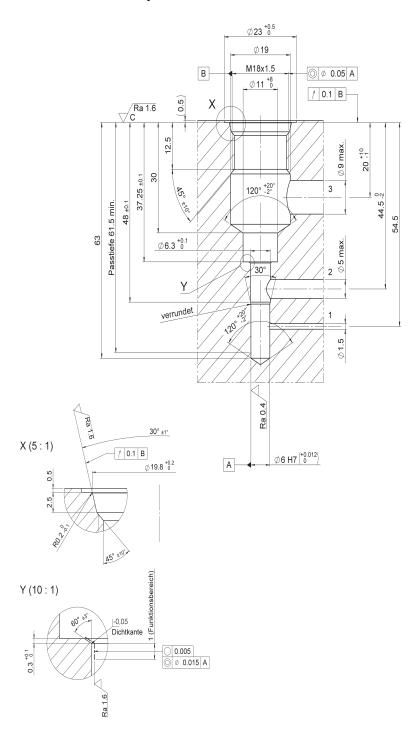
| Connection | 4E |
|-------------------|---------------------|
| Design | Х |
| Type code | DAM-4E-X-150-V-A*00 |
| Part No. | 3958418 |
| Symbol | P T |
| | |
| Connection | 4R |
| Connection Design | 4R DB |
| | |
| Design | DB |

Dimensional drawings for cartridge

Cartrigde



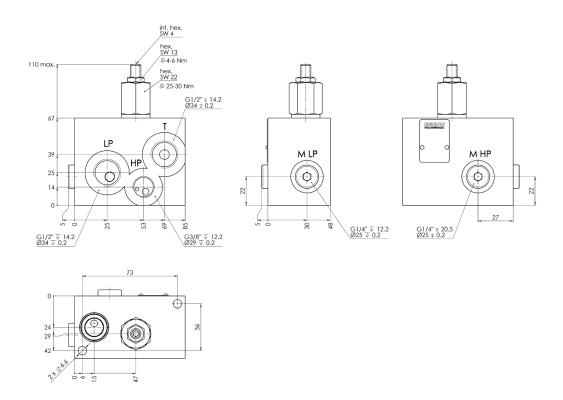
Cavity



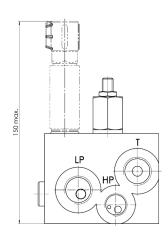


NG 4

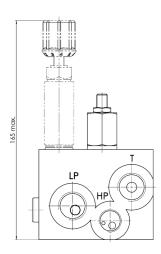
Dimensional drawing for in-line body



with sealing cap



with turning knob



(cardridge not included in scope of supply)

Bieri Hydraulik AG

Könizstrasse 274 CH-3097 Liebefeld Tel. +41 31 970 09 09 | Fax +41 31 970 09 10 info@bierihydraulics.com | www.bierihydraulics.com The information in this brochure relates to the operating conditions and applications described.

For applications and operating conditions not described, please contact the relevant technical department.

Subject to technical modifications.